

Swedbank Pension Fund Generation 1990-99 Index

Factsheet | Data as of 30 June 2024

Investment principles

The Fund is a fund established to allow mandatory funded pension. Its main purpose in operating is to provide the Funds' unit holders with additional income in addition to the state pension after reaching the retirement age. The assets of the Fund are predominantly invested in instruments that follow global equity indices of developed countries and bond indices consisting of investmentgrade financial instruments denominated in euros and that the management company reduces the ratio of instruments carrying equity risk in the Fund's assets over time pursuant to the conditions and prospectus of the Fund. The investment of the assets of the Fund shall take into consideration the ESG (environmental, social, governance) factors or principles of other fields of responsible and sustainable policy.

Risk and Reward profile

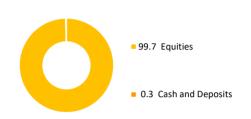
Lower	risk						High	er risk
Potentially lower rewards				Potentially higher				
							r	ewards
	1	2	3	4	5	6	7	

The categories specified in the risk scale are based on the fluctuation of the value of the Fund's assets or the appropriate allocation of assets during the last five years.

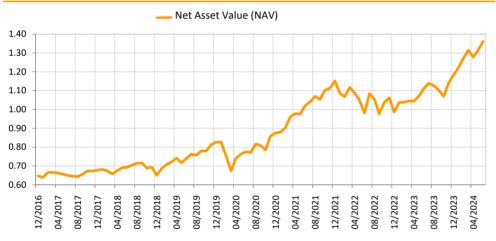
Fund information

Swedbank Investeerimisfondid AS **Fund Management Company** Portfolio Managers Pertti Rahnel Inception year 2016 ISIN code EE3600109393 347 309 881 EUR Net Assets (AUM) 1.36188 EUR Net Asset Value (NAV) **Ongoing Charge** 0.31% Subscription Fee 0% Redemption Fee 0%


Asset allocation (%)



Fund performance*



Equity region exposure (%)



Historical Performance*

	YTD	1 month	3 months	1 year	2 years	3 years	5 years	Inception
Performance	15.1%	3.5%	3.6%	22.6%	38.9%	33.6%	83.9%	112.8%
Annualized retu	ırn			22.6%	17.8%	10.1%	13.0%	10.5%
Year		2017	2018	2019	2020	2021	2022	2023
Performance		4.8%	-4.0%	26.9%	6.0%	31.5%	-14.3%	19.9%

Standard deviation of returns (over the last 3 years)

14.3%

Top 10 holdings (%)

Equity portfolio	Weight
Microsoft Corp	4.8
NVIDIA Corp	4.7
Apple Inc	4.7
Amazon.com Inc	2.8
Alphabet Inc	1.9
Facebook Inc	1.7
Alphabet Inc	1.2
Eli Lilly & Co	1.2
Broadcom Inc	1.1
Berkshire Hathaway Inc	1.0

Currency exposure (%)

USD		72.2
บรม		72.2
EUR	6.9	
JPY	5.7	
CAD	4.6	
GBP	3.3	
CHF	■ 2.2	
AUD	▮ 1.7	
NOK	▮ 1.5	
DKK	1.0	
SGD	0.4	
HKD	0.4	